ULTREX<sup>®</sup> FIBERGLASS

## Patio Door Replacement

INFINITY<sup>®</sup> from MARVIN<sup>®</sup> REPLACEMENT WINDOWS *Built for life*<sup>®</sup>



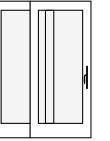


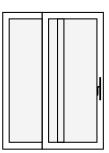


## GET STARTED

## Door replacement options — unfolding new possibilities for indoor/outdoor living

Replacing your old patio doors shouldn't be difficult or stressful. Infinity from Marvin focuses on streamlining your door replacement experience from start to finish – all to help you find the perfect new folding, sliding or swinging patio door for your home. Because some decisions should only be made once.






SLIDING FRENCH

SLIDING PATIO


Full-frame replacement

All doors are installed with full-frame replacements, which requires taking out the existing frame and trim. This door installation method offers the possibility of replacing your existing door with an entirely new style or larger door. With our sizing flexibility, Infinity custom doors fit nearly any size opening in your home. Your local Infinity partner will help you determine the best solution for your home.





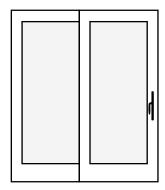
INSWING FRENCH



BI-FOLD

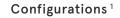


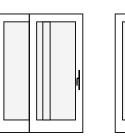
## **Sliding French Door**



## Features

- Carefully designed to offer the traditional wider profile of a classic French door
- Space-saving sliding operation won't interfere with your home's furniture or décor
- Customizable in 2, 3 or 4 panel configurations up to 16-feet wide for panoramic views
- Multi-point locking system for a sense of security
- Top-hung screen glides easily
- Optional footbolt provides additional peace-of-mind
- Engineered to keep the outdoors out and perform at light commercial performance grade ratings that exceed residential requirements





THREE-PANEL

SLIDING FRENCH

TWO-PANEL SLIDING FRENCH

**TOP-HUNG SCREEN** 

**BRONZE SILL** 

### BEIGE SILL





Hardware Finishes

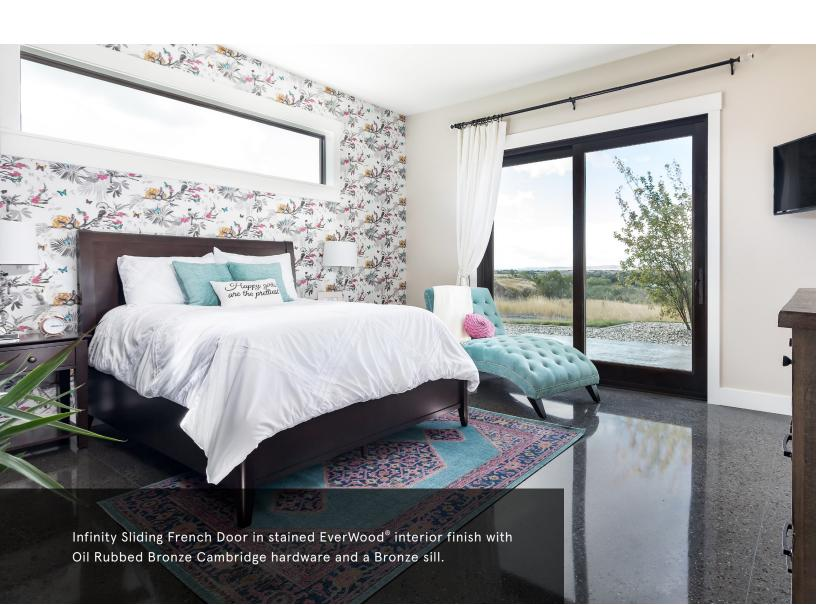


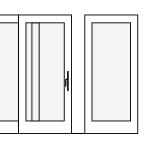
**Exterior Colors** 


Interior Colors + Finishes<sup>2</sup>



Hardware Finishes: (L-R) White, Sierra, Satin Taupe, Satin Nickel, Brushed Chrome, Brass, Antique Brass, Oil Rubbed Bronze, Matte Black Exterior Colors: (L-R) Stone White, Sierra, Cashmere, Pebble Gray, Bronze, Bahama Brown, Ebony Interior Colors + Finishes: (L-R) Stone White, Sierra, EverWood, Bronze, Ebony 1. Ask about additional configurations and recommendations on door operation 2. Sierra interior is not available with Ebony exterior. Bronze interior is only available with Bronze exterior. Ebony interior is only available with Ebony exterior.







THREE-PANEL SLIDING FRENCH

FOUR-PANEL SLIDING FRENCH

## FOOTBOLT



## Designed to perform

Our top-hung screen won't get hung up on dirt or debris in the sill track.

A footbolt provides additional security when the door is locked or vented.

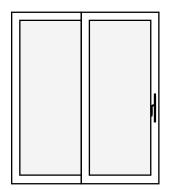


## Sill options

Infinity offers a Bronze or Beige sill.



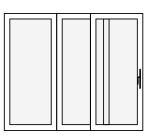
## **Sliding Patio Door**



## Features

- Sleek door profile offers expanded views and more daylight
- · Space-saving sliding operation won't interfere with your home's furniture or décor
- Customizable in 2, 3 or 4 panel configurations up to 16-feet wide for panoramic views
- Multi-point locking system for a sense of security
- Top-hung screen glides easily
- Optional footbolt provides additional peace-of-mind
- Engineered to keep the outdoors out and perform at light commercial performance grade ratings that exceed residential requirements

## Configurations<sup>1</sup>



TWO-PANEL SLIDING PATIO

THREE-PANEL SLIDING PATIO

### **TOP-HUNG SCREEN**

### FOOTBOLT



**BRONZE SILL** 

### BEIGE SILL





Hardware Finishes




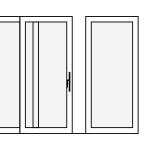
**Exterior Colors** 

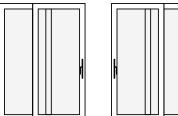
Interior Colors + Finishes<sup>2</sup>

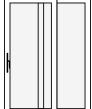


Hardware Finishes: (L-R) White, Sierra, Satin Taupe, Satin Nickel, Brushed Chrome, Brass, Antique Brass, Oil Rubbed Bronze, Matte Black Exterior Colors: (L-R) Stone White, Sierra, Cashmere, Pebble Gray, Bronze, Bahama Brown, Ebony Interior Colors + Finishes: (L-R) Stone White, Sierra, EverWood, Bronze, Ebony 1. Ask about additional configurations and recommendations on door operation 2. Sierra interior is not available with Ebony exterior. Bronze interior is only available with Bronze exterior. Ebony interior is only available with Ebony exterior.









THREE-PANEL SLIDING PATIO

FOUR-PANEL SLIDING PATIO



## Designed to perform

Our top-hung screen won't get hung up on dirt or debris in the sill track.

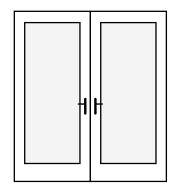
A footbolt provides additional security when the door is locked or vented.

## Sill options

Infinity offers a Bronze or Beige sill.

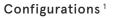


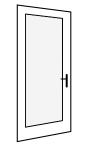
## **Inswing French Door**



## Features

- Timeless design features the traditional French door style with a wider profile
- Choose from 1, 2 or 3 panel configurations to fit nearly any space in your home
- Inswing door maximizes your home's outdoor spaces
- Swinging or sliding screen available depending upon door operation
- Stainless steel multi-point locking system for a sense of security
- Adjustable hinges to dial in the perfect fit as your home transitions throughout the seasons
- Engineered to keep the outdoors out and perform at light commercial performance grade ratings that exceed residential requirements







ONE-PANEL INSWING FRENCH

TWO-PANEL INSWING FRENCH







Hardware Finishes<sup>2</sup> 

**Exterior Colors** 




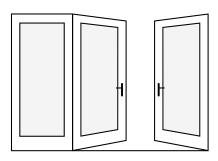
Interior Colors + Finishes<sup>3</sup>



Hardware Finishes: (L-R) White, Sierra, Satin Taupe, Satin Nickel, Brushed Chrome, Brass, Antique Brass, Oil Rubbed Bronze, Matte Black Exterior Colors: (L-R) Stone White, Sierra, Cashmere, Pebble Gray, Bronze, Bahama Brown, Ebony Interior Colors + Finishes: (L-R) Stone White, Sierra, EverWood®, Bronze, Ebony

1. Ask about additional configurations and recommendations on door operation. 2. Sierra, Brushed Chrome and Antique Brass are not available in the Northfield Handle Collection.





THREE-PANEL INSWING FRENCH



## Multi-point locking system

Stainless steel multi-point locking system secures the door in four locations - head, sill, deadbolt and keyed cylinder - for stability and security.

### BEIGE SILL



## Sill options

Infinity offers a Bronze or Beige sill.




## **Bi-Fold Door**

## Features

- Narrow profiles to fill your home with daylight
- Configurations up to 7 panels and 22-feet wide
- · Choose bi-parting to open from the center to symmetrically frame your view
- · Select uni-directional to stack panels completely to one side for a wide-open view. Add an access panel to quickly transition outside.
- Carefully engineered top-hung design for effortless fingertip operation
- Door panels are thoughtfully designed to stack outward to frame your own scenic view and invite maximum airflow into your home
- Designed with a weathertight seal to keep your home comfortable



Infinity uni-directional with access panel Bi-Fold Door in Ebony interior with Matte Black Northfield hardware and a Bronze sill.





**BI-PARTING** BI-FOLD

MAGNETIC DOOR CATCH TWIN BOLT HANDLE







**BRONZE SILL** 

BEIGE SILL





Hardware Finishes<sup>2</sup>







Hardware Finishes: (L-R) White, Sierra, Satin Taupe, Satin Nickel, Brushed Chrome, Brass, Antique Brass, Oil Rubbed Bronze, Matte Black Exterior Colors: (L-R) Stone White, Sierra, Cashmere, Pebble Gray, Bronze, Bahama Brown, Ebony Interior Colors + Finishes: (L-R) Stone White, Sierra, EverWood®, Bronze, Ebony

1. Ask about additional configurations and recommendations on door operation. 2. Sierra, Brushed Chrome and Antique Brass are not available in the Northfield Handle Collection.





UNI-DIRECTIONAL BI-FOLD

UNI-DIRECTIONAL + ACCESS BI-FOLD



## **Fingertip operation**

Available in Black and Brushed Stainless. Magnetic door catches protect panels when open. Effortlessly rotate the interior twin bolt handle up 180 degrees to unlock and open the door; rotate down to lock and secure.



## Sill options

Designed with a performance sill, available in Bronze or Beige.



## **Bi-fold screen**

Infinity's Bi-Fold Door uses a pleated fabric screen that slides open and can be positioned as desired. Bi-parting and uni-directional options are available depending on your configuration.

# Find the perfect door for your home

When it is time to replace your patio door, you may have more options than you realize. All Infinity folding, sliding and swinging patio doors are built with Ultrex<sup>®</sup> fiberglass to combine serious strength with timeless design and energy-efficient, virtually no-maintenance performance.

	BI-FOLD	SLIDING PATIO	SLIDING FRENCH	INSWING FRENCH
OPERATION	Folds outward to stack accordion style; optional access panel	Space-saving sliding operation	Space-saving sliding operation	Swings inward
TRANSITION	All panels open	One or two panels open	One or two panels open	One or two panels open
SIZES	Up to 22-feet wide; up to 7 panel configurations	Up to 16-feet wide; 2, 3 or 4 panel configurations	Up to 16-feet wide; 2, 3 or 4 panel configurations	1, 2 or 3 panel configurations
LOCKING SYSTEM	Twinbolt and stainless steel multi-point locking system	Stainless steel multi- point locking system; optional footbolt	Stainless steel multi- point locking system; optional footbolt	Stainless steel multi- point locking system
SCREENS	Retractable pleated screen	Top-hung sliding screen	Top-hung sliding screen	Swinging or sliding screen depending on operation
SILL	Beige or Bronze; performance sill option available	Beige or Bronze	Beige or Bronze	Beige or Bronze

Call 1-888-206-1332 for the Infinity from Marvin local independent partner nearest you. In Canada, call 1-800-263-6161. Or visit us at infinitywindows.com.

©2022 Marvin Lumber and Cedar Co., LLC. All rights reserved. ®Registered trademark of Marvin Lumber and Cedar Co., LLC. <u>Part #19981950</u>. March 2022.

